# ShoreTel IP Phone 420 Quick Reference

#### **PHONE OPERATION**

### Place calls

Use the handset, the speakerphone, or a headset

Make a blind conference call

Make a consultative conference call

Use the Directory

Dial from History

Lift handset or press

Conference + ext. + Conference







Note: To close Directory or History, press that key again.

### Answer calls

Answer a call

Answer call waiting (incoming call)

Answer an off-screen incoming call

### Interact with calls

Adjust volume of handset, headset, or speakerphone when off hook; adjust ringer volume when on hook

Mute a call

Place a call on or off hold

Transfer a call (blind)

Transfer a call (with a consultation)

Divert an incoming call to Voicemail

## Adjust the display contrast

### **VOICEMAIL**

Log in to Voicemail Main Menu

Log in from another extension

Log in or out of workgroup

Lift handset or press  $(\blacktriangleleft)$  or  $(\frown)$ 



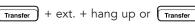
Press blinking call appearance button



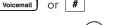














# Voicemail + Password + #

+ Password + # +  $\boxed{7}_{PORS}$   $\boxed{9}_{WXYZ}$   $\boxed{3}_{DEF}$  +  $\boxed{1}$  or  $\boxed{2}_{ABC}$ 

Change availability state

+ Password + # + 7 ABC

Change extension assignment

+ Password + # + 7 3 1

Unassign extension assignment

Assign extension to external number

+ Password + # + 7 3 3 DEF

+ Password +  $\begin{bmatrix} # \\ \end{bmatrix}$  +  $\begin{bmatrix} 7 \\ PORS \end{bmatrix}$   $\begin{bmatrix} 3 \\ DEF \end{bmatrix}$   $\begin{bmatrix} 2 \\ ARC \end{bmatrix}$ 

### **EXTENSION ASSIGNMENT CODES**

Transfer a call

Conference a call

Hold a call

Hang up

Access other star codes

+ destination + # #

+ destination + \* \*

\* + (numerical code from list below)

### QUICK REFERENCE OF COMMON STAR CODES

Park a call

Unpark a call

Pick up a Remote Extension

Pick up the Night Bell

Use the Intercom

Barge In

Silent Monitor

Toggle the Hunt Group status

Whisper Page

Silent Coach

\* 1 2 + ext.

\* 1 3 + ext.

1 4 GHI

1 5 + ext.

6 MNO

1 7 + ext.

1 8 + Hunt Group's ext.

1 9 + ext.

2 ABC + ext.

### **TROUBLESHOOTING**

View phone information

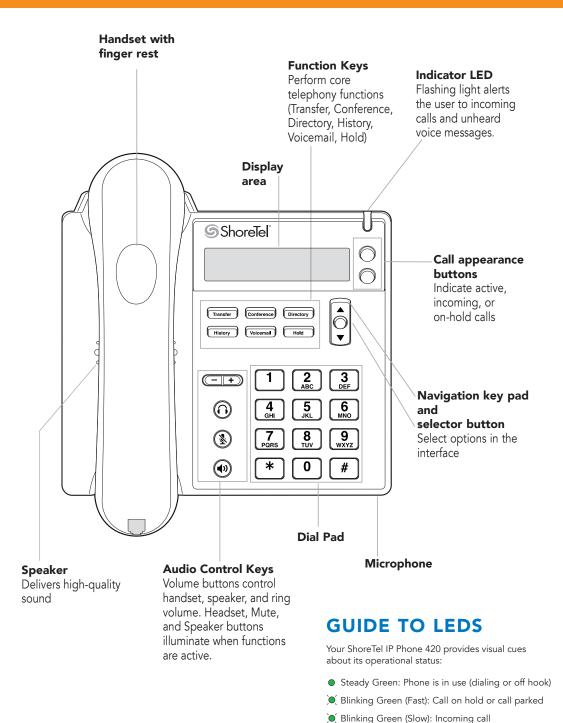
+  $\begin{bmatrix} \mathbf{4} \\ \mathbf{6} \\ \mathbf{MNO} \end{bmatrix}$   $\begin{bmatrix} \mathbf{6} \\ \mathbf{MNO} \end{bmatrix}$   $\begin{bmatrix} \mathbf{#} \\ \mathbf{INFO} \end{bmatrix}$ 

Reboot your phone

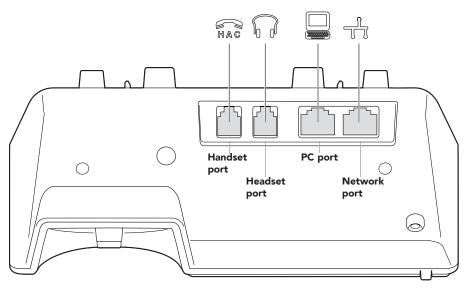
Note: For details about using the phone, see the ShoreTel IP Phone 420 User Guide.



# ShoreTel IP Phone 420 Quick Reference



### **PORTS ON THE PHONE**



## **STATUS ICONS**

These icons are displayed on the phone to indicate operational status:

- ♣ Off-screen call (on main display)
- O Voicemail message indicator (on main display)
- Secure call
- Missed call (on main display and in History)
- Inbound call (in History)
- Outbound call (in History)
- Transferred call (in History)
- Workgroup Agent logged in
- Workgroup Agent logged out
- Workgroup Agent wrap up